Vol. 27 (4) 596–605 http://journal.ipb.ac.id/index.php/JIPI DOI: 10.18343/jipi.27.4.596

Effective Behavior of Insects Pollinators of Flowers in Gadung Mango Clone 21 Variety

(Perilaku Efektif Serangga Penyerbuk Bunga Mangga Gadung Varietas Clone 21)

Ramadhani Mahendra Kusuma^{1,2}, Wiwin Windriyanti^{1*}

(Diterima Juni 2022/Disetujui Oktober 2022)

ABSTRACT

Pollinating insects are referred as support services, namely services by the processes in the ecosystems that support human well-being by maintaining or enhancing ecosystem services. The availability of flowers, diversity, and behavior of visiting pollinator insects affect the effectiveness of pollination to increase the formation of fruit sets of mango plants. The purpose of this study is to observe the behavior of pollinator insects visiting the mango gadung clone 21 varieties and their effectiveness in increasing the formation of fruit sets. Research has been carried out on two flower seasons: March-May (Off season) and July-September (On season) 2020. Visiting behaviors observed were the number of visits per minute (foraging rate) and the length of visit per flower (flower handling time). Pollination effectiveness was measured from the number of fruit sets formed from the open flower panicles and confined with a tangerine gauze. The results of the study obtained seven species including Apis sp., *Trigona* sp., *Xylocopa* sp., *Polistes* sp. 1, *Polistes* sp. 2, *Chrysomya* sp., and *Eristalis* sp. Visits of pollinating insects on the highest number of mango panicle flowers were (31.69 ± 7.69) flowers / 60 seconds by *Trigona* sp insects, and the lowest numbers were (2.70 ± 0.67) flowers / 60 seconds by *Eristalis* sp. insects. The longest visits of pollinator insects on mango flowers were obtained by *Eristalis* sp for (25.3 ± 8.50) sec/individual/flower and the shortest visits were by *Trigona* sp for (1.8 ± 0.63) seconds/individual/flower. Insect pollination increases fruit formation by 267.5%.

Keywords: insect visits, pollinating insects, fruit formation, gadung 21 varieties mango

ABSTRAK

Serangga penyerbuk dikenal sebagai penyedia jasa ekologis, yaitu jasa yang mempertahankan atau meningkatkan layanan ekosistem dalam prosesnya untuk mendukung kesejahteraan manusia. Ketersediaan bunga, keragaman, dan perilaku serangga penyerbuk yang berkunjung memengaruhi efektivitas penyerbukan untuk meningkatkan pembentukan set buah tanaman mangga. Tujuan penelitian ini adalah mengamati perilaku kunjungan serangga penyerbuk pada mangga gadung varietas klon 21 dan efektivitasnya dalam meningkatkan pembentukan buah. Penelitian telah dilakukan pada dua musim berbunga, yaitu Maret-Mei (*Off season*) dan Juli-September (*On season*) 2020. Perilaku berkunjung yang diamati adalah jumlah kunjungan per menit (*foraging rate*) dan lama kunjungan per bunga (*flower handling time*). Efektivitas penyerbukan diukur dari jumlah set buah yang terbentuk dari malai bunga terbuka dan ditutup dengan kain kasa. Hasil penelitian memperoleh tujuh spesies serangga penyerbuk di antaranya *Apis* sp., *Trigona* sp., *Xylocopa* sp., *Polistes* sp. 1, *Polis* sp. 2, *Chrysomya* sp., dan *Eristalis* sp. Kunjungan serangga penyerbuk tertinggi pada bunga malai mangga mencapai (31,69 ± 7,69) bunga/60 detik oleh serangga *Trigona* sp, dan kunjungan terendah hanya (2,70 ± 0,67) bunga/60 detik oleh serangga *Eristalis* sp. Hasil lama kunjungan serangga penyerbuk pada bunga mangga diperoleh paling lama oleh serangga *Eristalis* sp selama (25,3 ± 8,50) detik/individu bunga dan terpendek oleh *Trigona* sp selama (1,8 ± 0,63) detik/individu bunga. Penyerbukan oleh serangga menunjukkan peningkatan pembentukan buah sebesar 267,5%.

Kata kunci: kunjungan serangga, serangga polinator, pembentukan buah, mangga gadung klon 21

INTRODUCTION

Food and fiber production, plant-derived pharmaceuticals, ornamentals and other aesthetics, genetic diversity, and general ecosystem resilience are

- Agrotechnology, Agriculture Faculty, University of Pembangunan Nasional "Veteran" Jl. Raya Rungkut Madya Gunung Anyar, Surabaya 60294
- ² Innovation Center of Appropriate Food Technology of Lowland and Coastal Area University of Pembangunan Nasional Veteran Jawa Timur, JI Raya Rungkut Madya Gunung Anyar, Surabaya 60294
- * Penulis Korespondensi: Email: winfie2202@gmail.com

just some of the benefits that pollination brings to the ecosystem service (Bauer & Wing 2010; Khalifa *et al.* 2021). Pollination of insects is an important process of the ecosystem to increase agricultural yields and increase production by up to 71% (Bartomeus *et al.* 2014; Efendi & Rezki 2020; Hanley *et al.* 2015). Nearly 75% of pollinating insects play a role in the formation of seeds and fruit seats, especially in horticulture plants (Vasiliev & Greenwood 2020). In Asia, research about pollinating insects on horticultural plants (fruits and flowers) has been reported, including 43 pollinating insects from the Orders *Hymenoptera*, *Diptera*, and *Lepidoptera*. Pollinating insects are dominated by *Apis*

mellifera (Hymenoptera: Apidae) followed by Eristalis cerealis (Diptera: Syrphidae), Tetralonia nipponensis (Hymenoptera: Apidae), Xylocopa appendiculata (Hymenoptera: Apidae), Eristalis tenax (Diptera: Syrphidae), Helophilus virgatus (Diptera: Syrphidae), and Artogeia rapae (Lepidoptera: Pieridae) (Funamoto 2019; Holloway 1976; Kato et al. 2008). It has been shown by a number of researchers that the mango is primarily an anemophilous plant. However, in terms of its morphology or physiology, the mango does not display any modifications that are tailored for wind pollination. Because there is only one anther, it only generates a very low number of pollen grains (about 200 or 300), and the stigma is quite tiny so it may better aid in capturing the pollen grains. Mango trees are subject to entomorhilous pollination, which may be deduced from the fact that they produce nectar for the purpose of attracting insects (Kumar et al. 2016). Insects such as flies, wasps, bees, butterflies, moths, beetles, ants, and different bugs visit the inflorescence of mango (Mangifera indica L.) owing to the vast quantities of nectar and pollen, which play a key role in boosting fruit set (Vishwakarma & Singh 2017). The Diptera include the syrphids Episyrphus balteatus, Melanostoma orientale, Syrphus corollae, and Eristalis tenax. Apis dorsata, A. mellifera, and A. cerana indica of the Hymenoptera are also seen, with A. mellifera representing for 28.03 percent of the overall 40.95% insect pollinators visits on mango flowers (Usha et al. 2014). Research information on the behavior of feed seeker pollinators on radish (Raphanus sativus L.) plants has also been reported, including the maximum rate of the visit of Episyrphus balteatus as much as 0.73 / individual / flower / 60 seconds followed by Andrena sp. as much as 0.53 / individual / flower / 60 seconds. The maximum time recorded by Eristalinus laetus is 41.76 seconds / flower and by E. aeneus is 39.64 seconds / flower (Sung et al. 2006). The study of the intensity of the main pollinators of mango flowers shows that the intensity of the stingless bee, Tetragonula sp. is high (11.50 / panicle / hour) followed by honeybees, Apis indica Fab. (6.40 / panicle / hour) and blow fly, Chrysomya sp. (5.85 / panicle / hour) during the inflorescence period and the pollinator peak intensity is 4 to 6 weeks (Klein et al. 2007). Information on the study of insect pollinator behavior on Gadung 21 mango has never been done. In this research, a study of the behavior of pollinator insects was carried out in the formation of fruit sets.

MATERIAL AND METHODS

This research was conducted at the farmer's Mango Garden in Watu Lunyu Village, Oro oro Ombo Kulon, Rembang District, Pasuruan Regency, East Java with a topography of 60 meters above sea level at 7° 38' 44.92" LS 112° 45' 49.51" BT. The Mango Garden has Gromosol soil type, and the average temperature is 26–32°C with a minimum humidity of 80–88%. The

area of the Mango Garden of Gadung 21 variety is seven hectares.

Village of Oro oro Ombo Kulon and Oro oro Ombo Wetan, Rembang Subdistrict, Pasuruan Regency is a special area of the mango plant with the type of mango Gadung Clone 21 variety. This research was conducted twice, namely, outside the mango inflorescence season in March to May 2020 by giving Paklobutrazol Growth Regulating Substance in December 2019 and mango inflorescence season in July–September 2020.

Insect Behavior

The method used in this study was a sampling scan (Altmann 1984). Visiting behaviors observed were the number of visits per minute (foraging rate) and the length of visits per flower (flower handling time). Behavioral observations were carried out on ten open mango plants that were used in the insect diversity study of mango flower visitors. Observations were carried out for 29 days (mango inflorescence period) in each inflorescence season, starting in March–April 2020 and July–August 2020. Observation of insect behavior on mango flowers was also done by recording using a camera audio-visual for 10-20 minutes (effective time of insects). Observation of the pollination insect behavior in mango plantations is terminated after the inflorescence phase begins to form a fruit set.

Formation of Fruit Set

Research on the formation of fruit sets was carried out by covering ten mango panicles. This treatment was done to prevent insects from visiting flowers. The other ten flower panicles were left open (as a control), so the pollinating insects could still visit. The number of male flowers, female flowers, and fruit formed from one panicle per plant was calculated. This pollination's success is measured by comparing the percentage of fruit formed (%).

Data Analysis

Analysis of data of visit behavior of seven pollinator insect species on mango flowers was displayed in table and box plots and analyzed using the analysis of variance (ANOVA) followed by LSD test level $\alpha = 0.05$.

RESULTS AND DISCUSSION

Mango Flower Phenology

The results of the observation showed that the whitish mango flower had a strong scent, produced pollen and nectar. Mango flowers were found in one panicle and were compound flowers where there were male flowers predominantly from hermaphrodite flowers (perfect flowers). Flowers start budding until the initial opening takes 7–10 days. In general, the mango flowers are open not simultaneously in either one tree or one panicle. The total time of open flowers as a whole requires 10–30 days, and at one panicle flower

requires 6–29 days. Perfect flowers (hermaphrodites) have pistils and stamens that are sterile and fertile in one flower, while male flowers only have five stems of stamens (Figure 1). The characteristics of the flower's morphology are in accordance with the description of the superior variety of gadung mango 21 as a result of research conducted by Prasetyono *et al.* (2016).

Length of Insect Visitation per flower

The results of the study found seven species of insect visitors to the mango flower, namely Trigona sp., Apis sp., Xylocopa sp., Polistes sp. (2 species), Chrysomya sp., and Eristalis sp (Figure 2). Some of these insect species are active pollinators of horticultural plants (fruits and vegetables) (Choi & Jung, 2015; Fajardo et al. 2008; Klein et al. 2007; Sung et al. 2006; Tej, 2017; Usama Zameer et al. 2017). Some social and solitary bee species, namely *Trigona*, Apis, and Xylocopa, are commonly found visiting mango flowers and being the main pollinators (Dag & Gazit 2000; Fajardo et al. 2008; Gogoi et al. 2018; Sung et al. 2006). The length of visitation of seven species of pollinating insects on mango plant flowers varies (Figure 3). The longest visit of pollinator insects was carried out by Eristalis sp. (25.93 ± 7.57 seconds/flower) followed by Polistes sp. (15.75 ± 1.36 seconds/flower), Chrysomya sp (9.91 ± 1.89 seconds/flower), Polistes sp. $(7.75 \pm 1, 01)$ seconds/flower), Apis sp. (3.21 ± 0.30 seconds/flower), Xylocopa sp. $(2.39 \pm 0.15 \text{ seconds/flower})$, and abbreviated as Trigona sp. (1.76 ± 0.23 seconds/flower) (Table 1). Based on the results of the analysis of the length of insect visit to mango flowers per second in mango plants, it was shown that there were a very different lengths of visits between insects



Figure 1 Mango Flower Morphology, Male (A); Hermaphrodite (B).



Figure 2 Observations of pollinating insect visits on the mango flowers during on season and off season. (A) *Apis* sp. (B) *Trigona* sp. (C) *Xylocopa* sp. (D) *Polistes* sp.1. E) *Polistes* sp.2. (F) *Eristalis* sp. (G) *Chrysomya* sp.

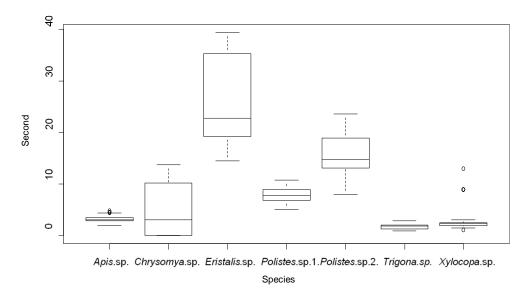


Figure 3 Length of insect species visit per mango flower Box Plot.

Table 1 Length of insect species visit per mango flower

Family.	Sub Family	Species	Number of visits/minute ± standard deviation			
Family			Off season	On season	Average	
Apidae	Apininae	<i>Api</i> s sp.	3.12 ± 0.43	3.30 ± 0.16	3.21a ± 0.30	
	•	Trigona sp.	1.64 ± 0.27	1.88 ± 0.19	1.76a ± 0.23	
	Xylocopinae	Xylocopa sp.	2.31 ± 0.12	2.48 ± 0.18	2.39a ± 0.15	
Vespidae		Polistes sp1.	8.04 ± 1.08	7.47 ± 0.95	7.75a ±1.01	
•		Polistes sp2.	13.30 ± 0.38	18.20 ± 2.34	15.75b ±1.36	
Calliphoridae		Chrysomya sp.	9.91 ± 1.89	-	9.91a ± 1.89	
Svrphidae		<i>Eristalis</i> sp.	25.24 ± 8.49	26.63 ± 6.65	$25.93c \pm 7.57$	

Description: The same letter in the same column shows no different from the 95% Anova level test followed by the LSD test.


(F6.1673 = 5.789; P ≤ 2 x 10–16)***. Many *Polistes* species are found visiting plant flowers in search of feed for their needs. Tabuhan (Tawon) insects are mostly predatory species in fruit pest insects (Khan *et al.* 2018), but some also play a role in the process of pollinating flowers when sucking on nectar. *Polystes* species are found to help pollinate fruit group plants (Choi & Jung 2015). Insect groups from the family *Callphoridae* and *Shyrphidae* are generalist pollinators and have an important role in the process of pollinating the second flowering plant after *Hymenoptera* (Ssymank *et al.* 2008).

Number of Insect Visits per Minute

The visits of seven species of pollinating insects on mango panicles were varies (Figure 4). The highest visit of pollinator insects was carried out by Trigona sp. [(30.29 \pm 4.11) flowers/60 seconds] followed by *Xylocopa* sp. [(21.47 \pm 1.31) flowers/60 seconds], *Apis* sp. [(19.45 \pm 2.32) flowers/60 seconds], *Chrysomya* sp [(6.25 \pm 1.50) flowers/60 seconds], *Polistes* sp. 1 [(5.86 \pm 0.52) flowers/60 seconds], *Polistes* sp. 2 [(2.84 \pm 0.45) flower/60 seconds], and the lowest visit was carried out by *Eristalis* sp. [(2.61 \pm 0.44) flower / 60 seconds] (Table 2). Based on the results of the analysis of the number of insect visits on mango flowers per minute in mango plants, it shows that insects have a number of visits that are very different from each other

 $(F6.1673 = 2.491; P \le 2x10-16)^{***}$. In general, the visitation behavior of seven species of insects on mango flowers can increase the effectiveness of insects as pollinators. Insect behavior can be measured by the number of insect visits per minute to get flowers and the length of insect visits per flower (Sjödin 2007; Zhang et al. 2019). Another indicator found a collection of stamens that attach to the insect tibia. Bee-type insects collect pollen, by combing it with the limbs, and collecting it into the corbicula / pollenbasket located on the outside of the limb tibia (Grüter & Ratnieks 2011; Matsuki et al. 2008; Saunders 2018). Unlike the insect type of fly that does not have a corbicula structure so that the pollen sticks to the hairs on all or part of the body. Eristalis tenax flies collect pollen in most of their its hairy body, thorax, and abdomen including at the front of the eye, tarsi, and tibia part of the legs (Holloway 1976; Howlett & Gee 2019; Wacht et al. 2000).

Visiting behavior of seven pollinator insect species has different characteristics. Insect visiting behavior in flowers is reversed, if the duration of the visit is short, the number of flowers is more. And vice versa if the flower visit takes a long time, then the flowers are infested less. This can be seen in the box plot (Figures 5, 6, and 7). The results of the research were the fastest visit behavior and the highest number of flowers obtained from Trigona sp. i,e., (1.76 ± 0.23)



Species
Figure 4 The number of visits per minute of seven insect species on the mango panicle flower Box plot

Table 2 The number of visits per minute of seven insect species on the mango panicle flower

Family	Cub Family	Species	Number of visits/minute ± standard deviation			
	Sub Family		Off Season	On Season	Average	
Apidae	Apininae	<i>Apis</i> sp.	20.55 ± 3.69	18.36 ± 0.94	19.45° ± 2.32	
·	·	Trigona sp.	31.41 ± 7.37	29.18 ± 0.85	$30.29^{e} \pm 4.11$	
	Xylocopinae	Xylocopa sp.	21.07 ± 1.73	21.86 ± 0.89	$21.47^{d} \pm 1.31$	
Vespidae		Polistes sp1.	6.25 ± 0.78	5.47± 0.26	$5.86^{b} \pm 0.52$	
		Polistes sp2.	3.38 ± 0.73	2.29 ± 0.16	$2.84^{a} \pm 0.45$	
Calliphoridae		Chrysomya sp.	6.25 ± 1.50	-	$6.25^{b} \pm 1.50$	
Syrphidae		Eristalis sp.	2.87 ± 0.63	$2,34 \pm 0,25$	$2,61^a \pm 0,44$	

Description: The same letter in the same column shows no different from the 95% Anova level test followed by the LSD test.

seconds/flower to obtain (30.29 \pm 4.11) flower/60 seconds. Conversely, the longest activity of insect behavior and the minimal number of flowers visited is *Eristalis* sp. i.e., (25.93 \pm 7.57) seconds/flower and earn (2.61 \pm 0.44) flower/60 seconds. Optimal foraging theory is that insects collect food as much as possible by utilizing minimal energy and time (Hall *et al.* 2022; Wäckers *et al.* 2007).

Insects search activities on vegetable flowers and fruit flowers have also been reported. Stingless bee insect species *Tetragonula iridipennis* extracts nectar for (7.8 ± 1.6)/flower/second and pollen for (3.9 ± 0.5)/flower/second in cucumber flowers (Tej 2017). *A. florea* 0.47/individual/flower/60 seconds and *Apis dorsata* 0.33/individual/flower/60 seconds in *Raphanus sativus* L. flowers. *Eristalinus aeneus* (2.1 ± 1.4)/flower/60 seconds, *Chrysomya albiceps* (7 ± 50)/flower/60 seconds in mango flowers (Dag & Gazit 2000). In the panicle, the insecticidal mango flower from the Calliphoridae fly group can pollinate as many as 37 flowers (Saeed *et al.* 2016).

Formation of Fruit set of Mango Fruit

Pollinating insect diversity has a positive effect on the fruit set. Twelve pollinating insect species that visit mango flowers (order *Hymenoptera*, *Diptera*, and *Lepidoptera*), only seven species are effective as pollinating insects included in the two orders, Hymenoptera and Diptera. These flower pollinators are included in four families, from 72620 individuals. The seven species of insects are Apis sp., Trigona sp., Xylocopa sp., Polistes sp. 1, Polistes sp. 2, Eristalis sp., and Chrysomya sp.

The presence of insect visitor of flowers on mango plants in this study provides indirect benefits to the increase in mango production. The mango tree flower is a plant whose cross pollination is aided by insects (Kumar *et al.* 2016). Different flowering times between male and female flowers, in each panicle, and the position of male and female flowers causes insects to play a role in cross pollination (Usman *et al.* 2001). Cross pollination has contributed to a large increase in the mango set (Nurul Huda *et al.* 2015). The process of cross pollination is usually aided by honey-sucking insects and bees, which try to suck honey from the flower (Usman *et al.* 2001).

The results showed that the number of fruit sets per panicle of mango flowers that were open was higher than the yield of the panicle flower treated with hood. In open flower panicles, there is an increase in the number of fruit formation by 265% (excluding the flower season) and 270% (flower season), the average percentage is 267.5% (Table 3). In general, plants need pollination by insects, and 75% of plants pollinations depend on insects. About 20% of plant pollination by insects is needed to produce quality and

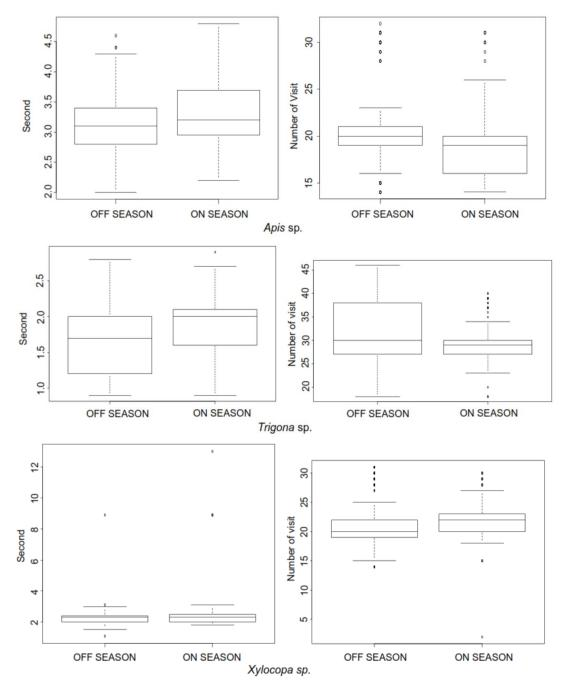


Figure 5 Duration (Left) and number (Right) of visits of *Apis* sp., *Trigona* sp. and *Xylocopa* sp. on mango flowers in the Off season and On season.

amount of fruit and 15% to produce seeds (Klein et al. 2007).

A number of insect species are reported to contribute to the increasing fruiting to obtain maximum production. Apis mellifera and Trigona spinipes species that visit cashew flowers can increase seed production by 692.4 kg/ha (Freitas et al. 2014). The main pollinators are stingless bee mango species (Trigona biroi), blow flies (Chrysomya spp.), hoverflies (Eristalis spp.), and honeybees (A. cerana and A. mellifera) increase fruit set by 41% in open flower panicles and 0.7% in flowers without insect pollinators (closed) (Fajardo et al. 2008). Chrysomya spp. and Eristalis

spp. are the effective pollinators on the varieties of mango Sala and Chok Anan flowers that can contribute fruit set by 53% (Nurul Huda *et al.* 2015).

CONCLUSION

This study observed the behavior of pollinating insects on the Gadung 21 mango by analyzing the activity of pollinating insects during fruit set formation. Seven different pollination insect species have been seen to spend varying amounts of time on the flowers

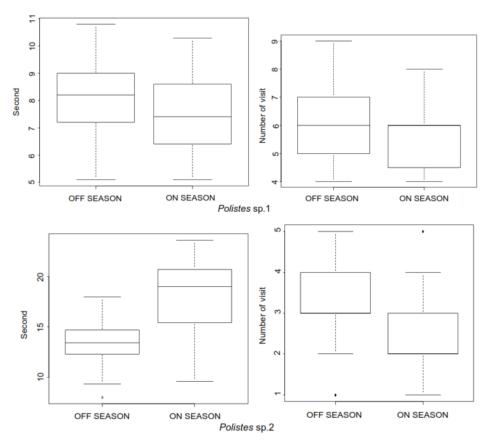


Figure 6 Duration (Left) and number (Right) of visits of *Polistes* sp.1 and *Polistes* sp.2 on mango flowers in the Off season and On season.

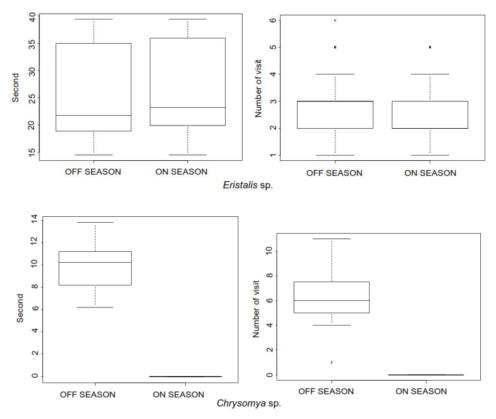


Figure 7 Duration (Left) and number (Right) of visits of *Eristalis* sp. and *Chrysomya* sp. on mango flowers in the Off season and On season.

Reproduction component of mangoes	Open flower panicle			Covered flower panicle		
	Off Season	On Season	Average	Off Season	On Season	Average
Male Flowers	3469,95±245,2	1689,7±238,3	2579,83±123,13	3341,55±340,03	1117,7±229,57	2229,63±284,8
Perfect flower	1156,5±81,8	328,2±42,31	742.1±62.055	1113,85±29,19	225±44.44	669,43±36,82
(Hermaphrodite)		0_0,,0 .	,,	,		000, 10200,02
Fruit set formation	715,8±81,7	224,4±30,22	470,1±55,96	269,85±113,34	83±26,75	176,43±70,05

Table 3 Fruit set formation by treatment of mango panicles

mango plants. Eristalis sp. made the longest of mango plants. Eristalis sp. made the longest pollinator visit, spending around 26 seconds per flower whereas Trigona sp. only stayed for around 1.7 seconds. Seven different kinds of pollinator insects have different ways that they visit plants. The way insects act when they visit flowers is backwards. If they stay for a short time, they visit more flowers. Also, if the visit to the flower takes a long time, the flowers are less likely to be infested. The results of the study showed that Trigona sp. had the fastest visit behavior and the most flowers. It took 1.76 seconds per flower to get 30 flowers per minute. Eristalis sp. takes 26 seconds per flower and earns 2.6 flowers per minute. This is the longest insect behavior and the fewest flowers it visits. The presence of a wide variety of pollinating insects has a beneficial impact on fruit set. Although there are twelve species of pollinating insects that visit mango flowers (orders Hymenoptera, Diptera, and Lepidoptera), only seven of those species are successful as pollinating insects. These seven species are split between the two orders Hymenoptera and Diptera. Apis sp., Trigona sp., Xylocopa sp., Polistes sp. 1, Polistes sp. 2, Eristalis sp., and Chrysomya sp. are the seven species of insects that have been studied in this research.

REFERENCES

- Altmann J. 1984. Observational Sampling Methods for Insect Behavioral Ecology. *The Florida Entomologist*. 67(1): 50–56. https://doi.org/10.2307/3494104
- Bartomeus I, Potts SG, Steffan-Dewenter I, Vaissière BE, Woyciechowski M, Krewenka KM, Tscheulin T, Roberts SP, Szentgyörgyi H, Westphal C, Bommarco R. 2014. Contribution of insect pollinators to crop yield and quality varies with agricultural intensification. *PeerJ Life and Environment.* 27(2): e328. https://doi.org/10.7717/peerj.328
- Bauer DM, Wing IS. 2010. Economic consequences of pollinator declines: A synthesis. *Agricultural and Resource Economics Review*. 39(3): 368–383. https://doi.org/10.1017/S1068280500007371

- Choi SW, Jung C. 2015. Diversity of Insect Pollinators in Different Agricultural Crops and Wild Flowering Plants in Korea: Literature Review. *Journal of Apiculture*. 30(3): 191. https://doi.org/10.17519/apiculture.2015.09.30.3.191
- Dag A, Gazit S. 2000. Mango pollinators in Israel. *Journal of Applied Horticulture*. 2(1): 39–43. https://doi.org/10.37855/jah.2000.v02i01.12
- Efendi S, Rezki D. 2020. Desain Peningkatan Kapasitas Petani Melalui Aplikasi Teknologi Hatch and Carry Serangga Polinator Elaeidobius Kamerunicus Faust pada Perkebunan Kelapa Sawit. *Indonesian Journal of Community Engagement.* 6(1): 29. https://doi.org/10.22146/jpkm.41643
- Fajardo AC, Medina JR, Opina OS, Cervancia CR. 2008. Insect Pollinators and Floral Visitors of Mango. *The Philippine Agricultural Scientist*. 91(4): 372–382.
- Freitas BM, Pacheco, AJS, Andrade PB, Lemos CQ, Rocha EEM, Pereira NO, Bezerra ADM, Nogueira DS, Alencar RL, Rocha RF, Mendonça KS. 2014. Forest Remnants Enhance Wild Pollinator Visits to Cashew Flowers and Mitigate Pollination Deficit in Ne Brazil. *Journal of Pollination Ecology*. 12(4): 22–30. https://doi.org/10.26786/1920-7603(2014)10
- Funamoto D. 2019. Plant-Pollinator Interactions in East Asia: A Review. *Journal of Pollination Ecology*. 25(6): 62-68. https://doi.org/10.26786/1920-7603(2019)532
- Gogoi J, Bathari M, Deuri A, Rahman A, Borah P. 2018. Pollinator diversity and effect of Apis cerana F. pollination on yield of mango (*Mangifera indica* L.). *Journal of Entomology and Zoology Studies*. 6(5): 957–961.
- Grüter C, Ratnieks FLW. 2011. Flower constancy in insect pollinators: Adaptive foraging behavior or cognitive limitation?. *Communicative and Integrative Biology.* 4(6): 633–636. https://doi.org/10.4161/cib.16972

- Hall MA, Stavert JR, Saunders ME, Barr S, Haberle, SG, Rader R. 2022. Pollen–insect interaction metanetworks identify key relationships for conservation in mosaic agricultural landscapes. *Ecological Applications*. 32(4): 1–17. https://doi.org/10.1002/eap.2537
- Hanley N, Breeze TD, Ellis C, Goulson D. 2015.

 Measuring the economic value of pollination services: Principles, evidence and knowledge gaps.

 Ecosystem Services. 14: 124–132. https://doi.org/10.1016/j.ecoser.2014.09.013
- Holloway BA. 1976. Pollen-feeding in hover-flies (Diptera: Syrphidae). *New Zealand Journal of Zoology.* 3(4): 339–350. https://doi.org/10.1080/03014223.1976.9517924
- Howlett BG, Gee M. 2019. The potential management of the drone fly (Eristalis tenax) as a crop pollinator in New Zealand. *New Zealand Plant Protection*. 72: 221–229. https://doi.org/10.30843/nzpp.2019. 72.304
- Prasetiyono J, Tasliah, Karsinah. 2016. Keragaman Sebelas Klon Mangga Komersial Indonesia (Variation of Eleven Clones Indonesian Commercial Mango). *Jurnal Hortikultura*. 26(1): 31–40. https://doi.org/10.21082/jhort.v26n1.2016.p31-40
- Kato M, Kosaka Y, Kawakita A, Okuyama Y, Kobayashi C, Phimminith T, Thongphan D. 2008. Plant-pollinator interactions in tropical monsoon forests in Southeast Asia. *American Journal of Botany*. 95(11): 1375–1394. https://doi.org/10.3732/ajb.0800114
- Khalifa SAM, Elshafiey EH, Shetaia AA, El-Wahed AAA, Algethami AF, Musharraf SG, Alajmi MF, Zhao C, Masry SHD, Abdel-Daim MM, Halabi MF, Kai G, al Naggar Y, Bishr M, Diab MAM, El-Seedi HR. 2021. Overview of bee pollination and its economic value for crop production. *Insects*. 12(8): 1–23. https://doi.org/10.3390/insects12080688
- Khan K, Rasool M, Zahid M, Khalid KC. 2018. Taxonomic study of polistinae species (Hymenoptera: Vespidae) of Dir, Pakistan. *Journal Of Entomology and Zoology Studies*. 6(2): 791–794.
- Klein AM, Vaissière BE, Cane JH, Steffan-Dewenter I, Cunningham SA, Kremen C, Tscharntke T. 2007. Importance of pollinators in changing landscapes for world crops. In Proceedings of the Royal Society B: Biological Sciences. Royal Society. 274(1608): 303–313.. https://doi.org/10.1098/rspb.2006. 3721
- Kumar S, Nath P, Vishwavidyalaya GK, Singh V, Mansotra D. 2016. Role of Insects in Pollination of Mango Trees. International Research Journal of Biological Sciences. 5(1): 64–67

- Matsuki Y, Tateno R, Shibata M, Isagi Y. 2008. Pollination efficiencies of flower-visiting insects as determined by direct genetic analysis of pollen origin. *American Journal of Botany*. 95(8): 925–930. https://doi.org/10.3732/ajb.0800036
- Huda NA, Salmah CMR, Hassan AA, Hamdan A, Razak AMN. 2015. Pollination services of mango flower pollinators. *Journal of Insect Science*. 15(1): 113-121. https://doi.org/10.1093/jisesa/iev090
- Saeed S, Naqqash MN, Jaleel W, Saeed Q, Ghouri F. 2016. The effect of blow flies (Diptera: Calliphoridae) on the size and weight of mangos (Mangifera indica L.). *PeerJ Life and Environment*. 2016(7): 1–13. https://doi.org/10.7717/peerj.2076
- Saunders ME. 2018. Insect pollinators collect pollen from wind-pollinated plants: implications for pollination ecology and sustainable agriculture. *Insect Conservation and Diversity*. 11(1): 13–31. https://doi.org/10.1111/icad.12243
- Sjödin NE. 2007. Pollinator behavioural responses to grazing intensity. Biodiversity and Conservation. 16(7): 2103–2121. https://doi.org/10.1007/s10 531-006-9103-0
- Ssymank A, Kearns CA, Pape T, Thompson FC. 2008. Pollinating flies (diptera): A major contribution to plant diversity and agricultural production. *Biodiversity*. 9(1–2): 86–89. https://doi.org/10.1080/14888386.2008.9712892
- Sung IH, Lin MY, Chang CH, Cheng AS, Chen WS, Ho KK. 2006. Pollinators and Their Behaviors on Mango Flowers in Southern Taiwan. Formosan Entomologist. 26: 161–170. https://www.academia.edu/36282321/Pollinators_a nd_Their_Behaviors_on_Mango_Flowers_in_Sout hern_Taiwan
- Tej KM. 2017. Stingless bee Tetragonula iridipennis Smith for pollination of greenhouse cucumber. Journal of Entomology and Zoology Studies. 5(4): 1729–1733. https://www.researchgate.net/publication/3195278 98_Stingless_bee_Tetragonula_iridipennis_Smith_ for_pollination_of_greenhouse_cucumber
- Usama ZS, Bilal M, Imran FM, Sajjad A. 2017. Foraging behavior of pollinators leads to effective pollination in radish Raphanus sativus L. *Asian Journal of Agriculture* & *Biology*. 5(4): 221–227. https://tehqeeqat.org/english/articleDetails/2870
- Usha, Srivastava P, Goswami, V. 2014. Diversity of floral insect visitors of mango during blooming period at Pantnagar. *Indian Journal of Agricultural Sciences*. 84(3): 363–364.

- https://agris.fao.org/agris-search/search.do?recordID=IN2022005051
- Usman M, Fatima B, Jaskani M. 2001. Breeding in Mango. *International Journal of Agriculture and Biology*. 8530(3–4): 522-526. https://www.researchgate.net/publication/2338853 61_Breeding_in_Mango
- Vasiliev D, Greenwood S. 2020. Pollinator biodiversity and crop pollination in temperate ecosystems, implications for national pollinator conservation strategies: Mini review. *Science of the Total Environment*. 744: 1–7. https://doi.org/10.1016/j.scitotenv.2020.140880
- Vishwakarma, R, Singh R. 2017. Foraging behaviour of insect visitors and their effect on yield of mango var. Amrapali. *Indian Journal of Entomology*. 79(1): 72. https://doi.org/10.5958/0974-8172.2017.00016.5

Wacht S, Lunau K, Hansen K. 2000. Chemosensory control of pollen ingestion in the hoverfly Eristalis tenax by labellar taste hairs. *Journal of Comparative Physiology A*. 186(2): 193–203. https://doi.org/10.1007/s003590050019

605

- Wäckers FL, Romeis J, van Rijn P. 2007. Nectar and pollen feeding by insect herbivores and implications for multitrophic interactions. *Annual Review of Entomology*. 52: 301–32. https://doi.org/10.1146/annurev.ento.52.110405.091352
- Zhang DW, Xiao ZJ, Zeng BP, Li K, Tang YL. 2019. Insect behavior and physiological adaptation mechanisms under starvation stress. *Frontiers in Physiology.* 10(MAR): 163. https://doi.org/10.3389/fphys.2019.00163